

TYPE OF GRANT

Selecting the right **TYPE OF GRANT** to ensure CCIN can **capture** all the CE Project **submitted** to **RADIS**



By selecting
CCIN, the fund
should be
transferred and
managed by RMC

CENTRE FOR COMMUNITY & INDUSTRY NETWORK (CCIN)



BUSINESS ENTITY (BE)





By selecting NG, the fund (monetary & in kind) is transferred directly to community.

NETWORKING GRANT (NG)

RADIS REGISTRATION



Research And Development Information System

RADIS

innovative • entrepreneurial • global



Login



Research Grant



Grant
Application /
Registration



Select Type of Grant




Fill in Form



Submit

PROSES PENDAFTARAN PROJEK SECARA ONLINE (RADIS)

- 1. Proses pendaftaran projek untuk rekod didalam online sistem
 - Projek didaftarkan mengunakan sistem RADIS bagi 2 kategori yang berbeza iaitu
 - 1. Dana diuruskan oleh RMC (Centre for Communiti & Industry Network ,CCIN)
 - 2. Dana diuruskan oleh PTJ lain (Business Entity, BE) –
 - 3. Dana tidak masuk ke UTM (Networking Grant, NG)

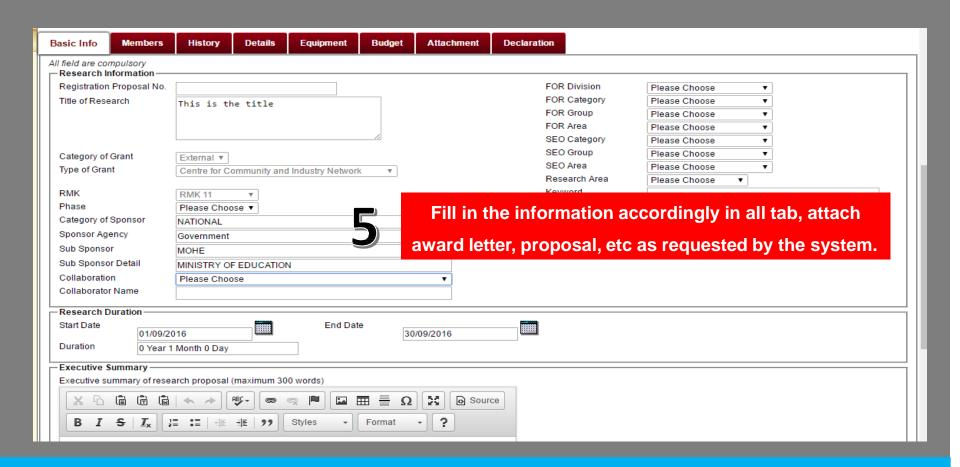


1. TOG: CENTRE FOR COMMUNITY & INDUSTRY NETWORK

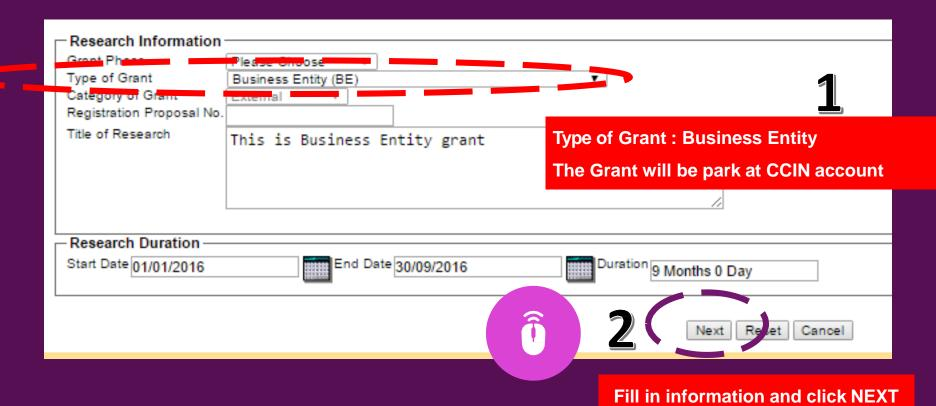
[Research Information		
	Grant Phase	Please Choose ▼	
	Type of Grant	Centre for Community and Industry Network (CCIN)	
	Category of Grant Registration Proposal No.	External	
	Title of Research	This is the title	
		Type of Grant : Centre for Community & Industry Netwo	rk
		RMC will manage the financial;	
	'		
ï	– Research Duration —		
	Start Date 01/09/2016	End Date 30/09/2016 Duration 1 Month 0 Day	

Fill in information in all fields

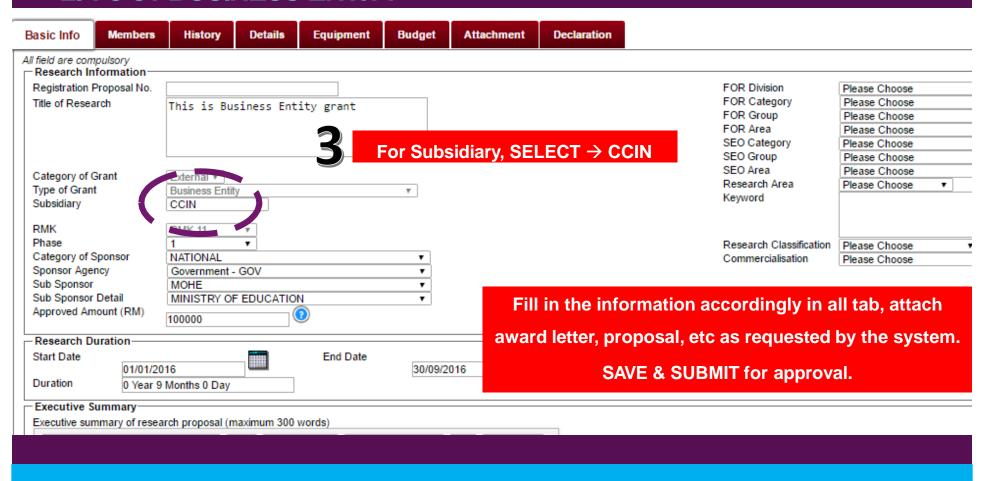
1. TOG: CENTRE FOR COMMUNITY & INDUSTRY NETWORK



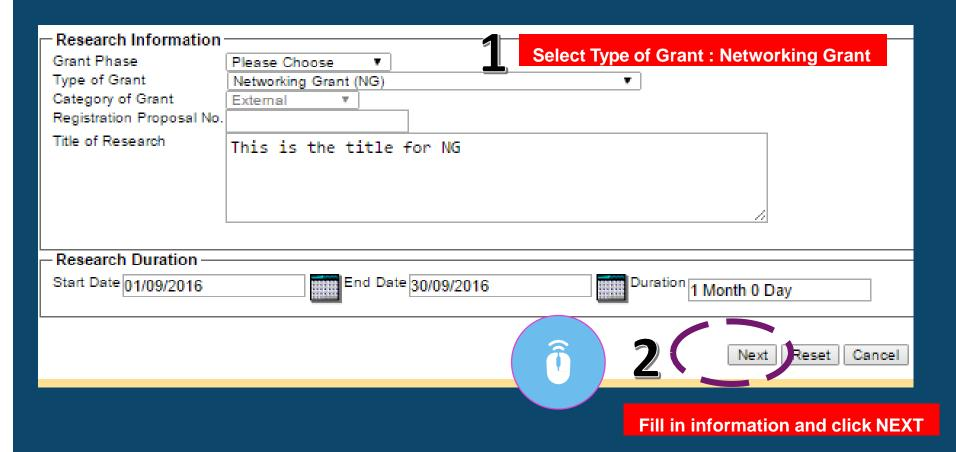
2. TOG: BUSINESS ENTITY



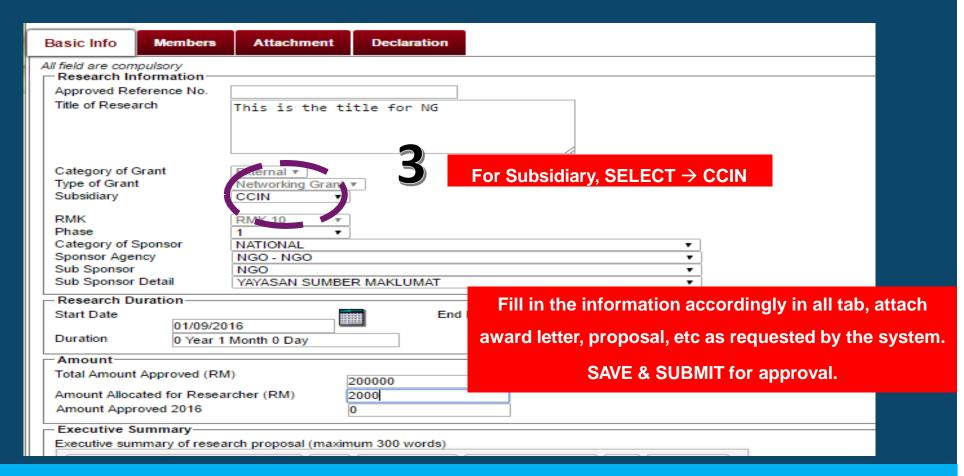
2. TOG: BUSINESS ENTITY



3. TOG: NETWORKING GRANT



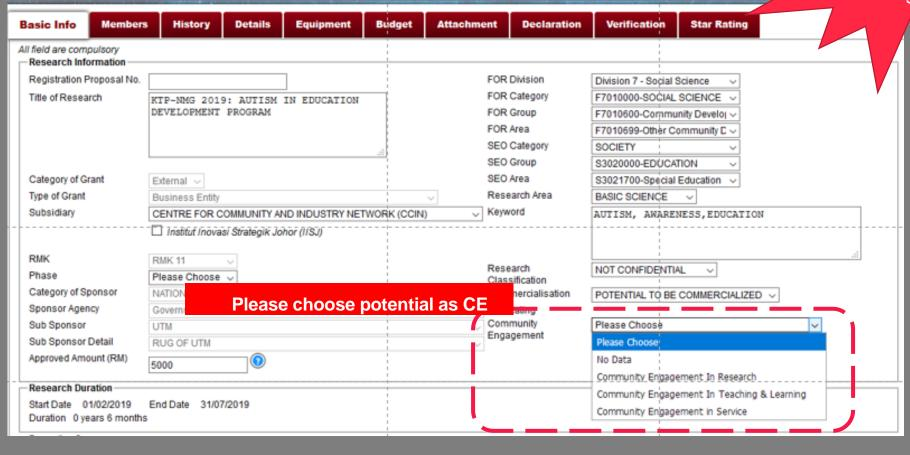
3. TOG: NETWORKING GRANT



PENGUMUMAN

BUTTON BARU BAGI SEMUA JENIS GERAN

Nota Penting! Pilih Potensi Sebagai CE



Community Engagement

Please Choose

No Data

Community Engagement In Research

Community Engagement In Teaching & Learning

Community Engagement in Service



Community Engagement In Service:

<u>Civic Engagement</u>: is service that reflects personal interests and activities performed as a citizen (after work hours or on personal time). Examples of these activities could include volunteering at a local youth club, hospital, library, or coaching a sport team

<u>Community Service</u>: is engaging with the community to provide services for the benefit of the community and may not require specific academic preparation or be linked to specific curricular or research activities



Community Engagement In Research:

Community-Based Participatory Research (CBPR):

Is a collaborative approach to research that equitably involves all partners in the research process and recognizes the unique strength that each brings. CBPR begins with a research topic of importance to the community and has the aim of combining knowledge with action and achieving social change through the advancement of knowledge through practice. CBPR is commonly used among researcher and practitioners trying to find answers to questions to better understand and address issues of community concern.



Community Engagement In Teaching & Learning:

Community-Based Learning (CBL):

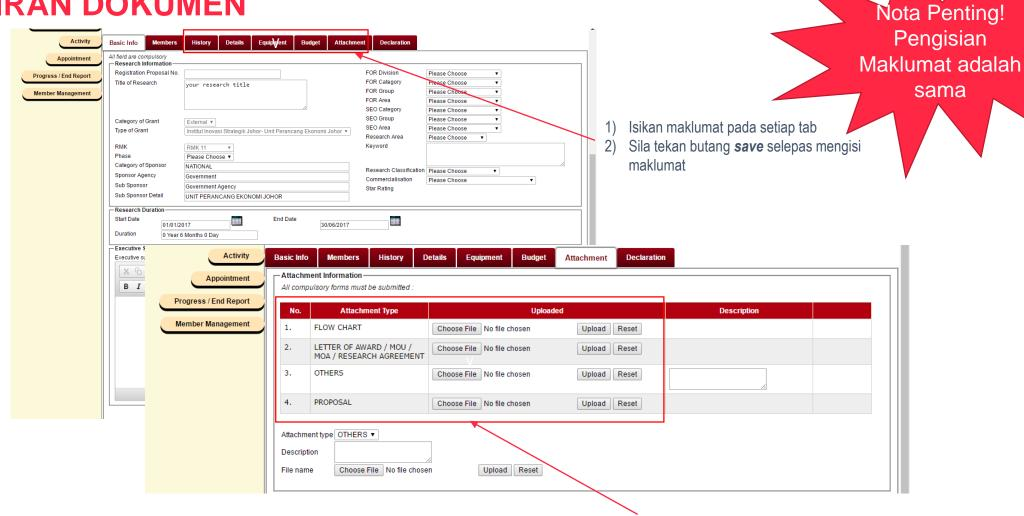
Is a pedagogical approach that explicitly engages students in studying community issue in order to increase students' understanding and application of academic content.

Service-learning (SL):

Is a teaching and learning approach that provides opportunities for students to apply academic knowledge and skills to respond to identified community needs and enrich the learning experience through guided reflection. The key components of service-learning include

- i. The explicit connection of academic material within a course (credit bearing) and its application to community needs;
- ii. The active reflection by students to foster critical and reflective thinking and enhance the understanding of academic content and social issues.

LAMPIRAN DOKUMEN



- 1) Sila masukkan lampiran mengikut jenis lampiran yang dikehendaki
- 2) Sila tekan butang upload
- 3) Teruskan ke bahagian declaration
- 4) Mohon semak semua bahagian sebelum *submit* permohonan